

Address: Plot No, GH 03, Sector 16C, Gaur City 2, Greater Noida, Uttar Pradesh 201318 Website: www.gaursinternationalschool.com

10th Board Result Analysis (2020)



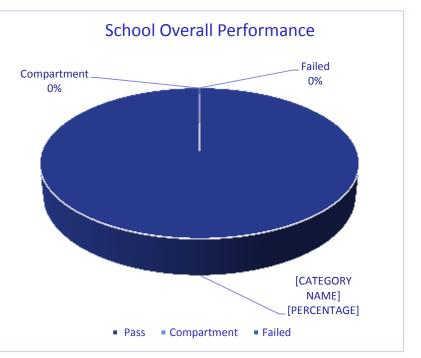
Summary Report of Class 10 CBSE Board Result (2019-20). By GIS-Examination Dept.


School Overall Performance (2019-20)

GIS Examination Dept. present detailed results data to help us improve teaching and learning subject wise in our school.

This Results Analysis will help us understand how our Grade X students had learnt, and how they had performed in each subject. This can be used to identify areas of strength and weakness in order to focus our teaching where it's most needed.

The information will help us identify overall trends in our school's performance and provide constructive feedback for individual department.

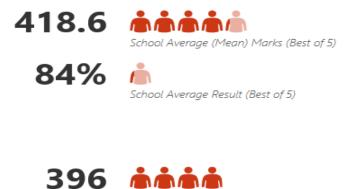




Detailed Analysis

Number of Students Enrolled to Grade X : 84	
No. of Students appeared in Board Exam	84
No. of Students Passed	84
No. of Students Failed/ Compartment	00
School Average Marks (Best of 5)	418.6
School Average Result (Best of 5)	84 %
School Average (Median) Marks (Best of 5)	419.5
School Average Marks (Main 5 subject*)	396
School Average Result (Main 5 subject*)	79.2%
School Average Marks (All Six Subject**)	484
School Average Result (All Six Subject**)	80.6%

COMPARISON CHART



79.20%




School Average Result (Main 5 subject*)



(Considering Best of 5 Subjects)	
No. of First Division (1 st)	82
No. of Second Division (2 nd)	02
No. of Third Division (3 rd)	00
No. of Students Above 95%	07
No. of Students in between 90%-94%	15
No. of Students in between 80%-89%	39
No. of Students in between 70%-79%	16
No. of Students in between 60%-69%	05
No. of Students in between 50%-59%	02
No. of Students in below 50%	00


School Topper





(Considering Main 5 Subject*)	
No. of Students Above 95%	3
No. of Students in between 90%-94%	11
No. of Students in between 80%-89%	30
No. of Students in between 70%-79%	26
No. of Students in between 60%-69%	10
No. of Students in between 50%-59%	2
No. of Students in below 50%	2

School Topper (3rd Position)



Details Analysis

*Main Five Subjects: English, Hindi, Mathematics, Science, and Social Science. ** All Six Subjects: English, Hindi, Mathematics, Science, Social Science and IT.

